DTI Centre for Distributed Generation and Sustainable Electrical Energy

Transmission Investment and Pricing in Systems with Significant Penetration of Wind Generation

D Pudjianto, M Castro, P Djapic, B Stojkovska, C Ramsay, G Strbac, R Allan

PES General Meeting, Tampa, 24-28 June 2007





UK experience

Imperial College

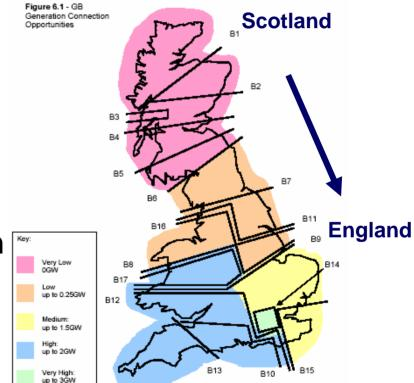
Londor

- Implications of significant wind penetration on transmission capacity
- Example: UK cases
- 15 GW wind connection applications in Scotland
- Key question: how much transmission capacity driven by wind ?
- Barrier: incomplete transmission planning standards

MANCHESTEF

The Universit

of Manchester



Source: Interim GB SYS Nov 2004



Transmission planning frameworks

- Reliability driven network investment
 - Links between generation and transmission investment for maintaining supply reliability
 - Sharing reserves between areas
 - Measuring the additional risk pertinent to finite transmission capacity
- Economics driven network investment
 - Use of most economic energy resources in balance with network investment decisions
 - Cost benefit analysis





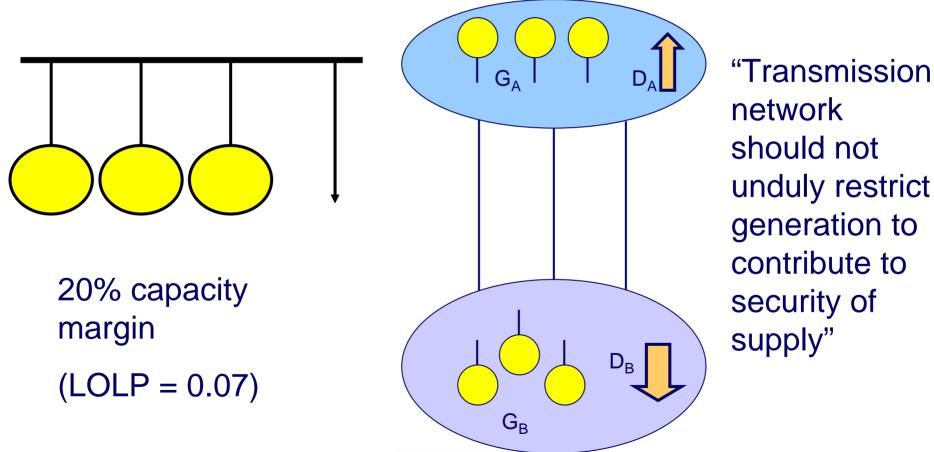
Challenges introduced by wind power

- Low capacity credit
 - Intermittent, less predictable, less controllable
 - Contribution to supply reliability is limited \rightarrow less transmission needed
- Location remote from load
- Need access base load plant
 - Drives increase in network cost
- Low load factor
- Dilemma:
 - Over investment \rightarrow low network utilisation
 - Under investment \rightarrow limit the use of renewables, increase congestion





Link between generation and transmission security standards



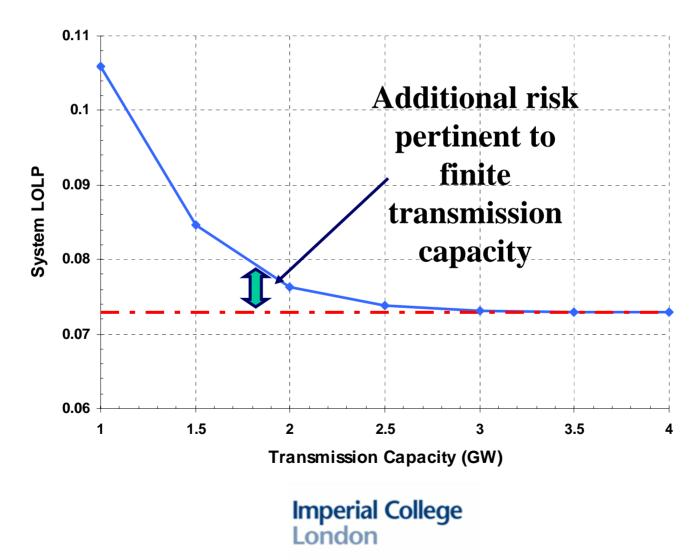
Imperial College

London

MANCHESTE



Transmission capacity and system LOLP performance

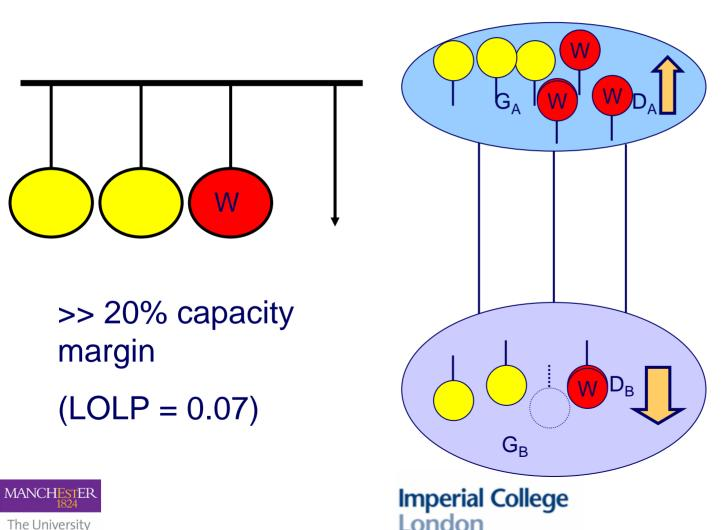


MANCHESTE

The Universi



Impact of wind on generation plan margin



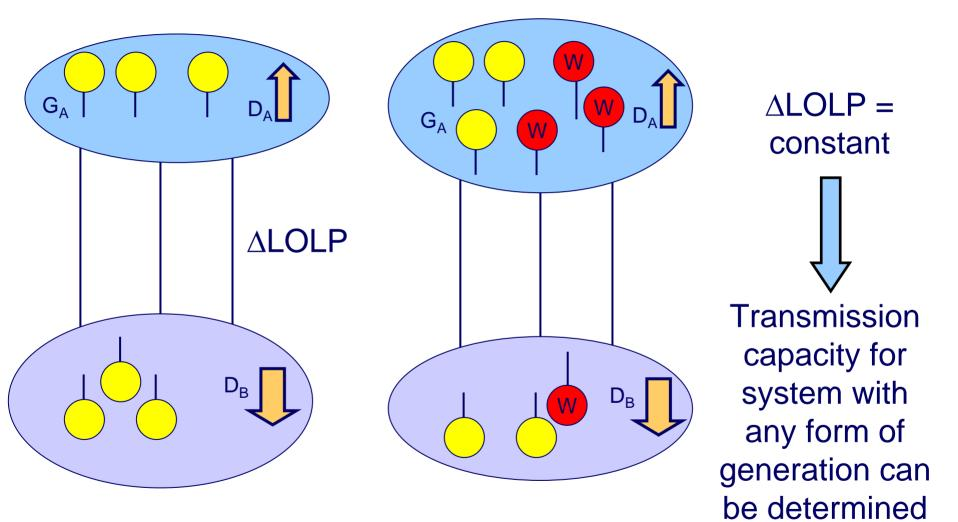
The Universit

of Manchester

"Transmission network should not unduly restrict generation to contribute to security of supply"



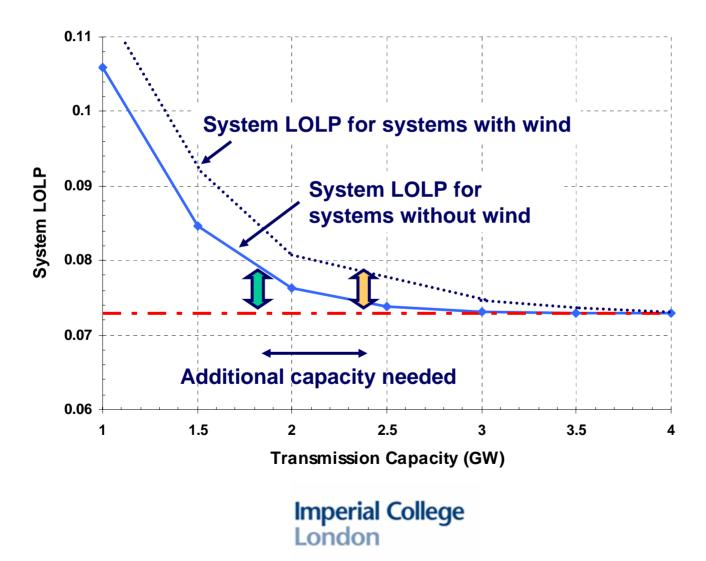
Benchmark defined by the existing standard







Methodology to determine additional transmission capacity



MANCH



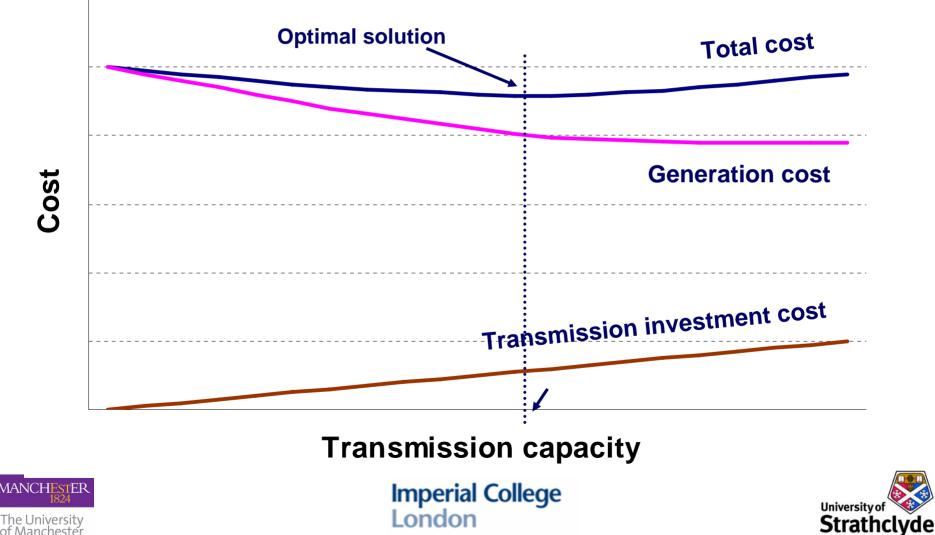
Economics driven transmission capacity/1

- Cost-benefit analysis: balancing cost of transmission investment against the benefits of reinforcement, i.e. reduction of constraint costs (over the life span of the investment).
- Year-round assessments of the system operation is carried out by considering daily and seasonal variations in generation and demand (for a spectrum of credible backgrounds)
- Whole system needs to be considered (boundary approach may not be appropriate as it may underestimate the transmission cost and hence overestimate the need for transmission).





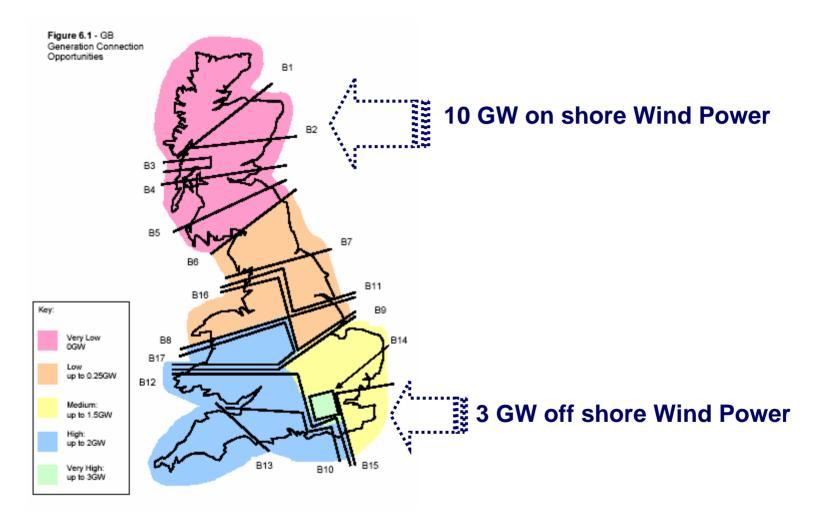
Economics driven transmission capacity/2



Cost

MANCH

Case Study





Source of data: Interim GB SYS Nov 2004 Imperial College London



Results and comparison

From	То	Security	Economics	Conv Std
NW-SHETL	N-SHETL	2100	2437	2561
N-SHETL	S-SHETL	3500	3571	4439
S-SHETL	N-SPTL	3300	4110	4904
 N-SPTL	S-SPTL	4.1.0.0		
S-SPTL	UN-E&W	4300	5357	7667
UN-E&W	N-E&W	4700	4935	7514
·····N₩-E&₩·····	N-E&W	·····2400······		2424
NE-E&W	N-E&W	5600	2218	4895
N-E&W	M-E&W	8700	7870	10674
MW-E&W	M-E&W	6800	4798	6848
ME-E&W	M-E&W	5400	4459	4869
 M-E&W	S-E&W	8100	8434	9206
SW-E&W	S-E&W	3400	2781	4360
SE-E&W	S-E&W	5100	1438	4766

Results are driven by both model and input data assumptions Imperial College

London





Conclusions on the impact of wind power on transmission capacity

- Wind contributes less to network capacity than conventional generators
 - Should be reflected into transmission charges for wind
 - Wind should pay less for transmission charges (and get paid less too)
- Network capacity for wind is more likely driven by economics rather than reliability
 - Both are important, reliability provides the basis then economics
- Wind and conventional should share transmission capacity
 - Optimise utilisation of lines and reduce network investment





Cost reflective network pricing methodologies

	Charges based on Reliability(£/kW/year)		Charges based on Economics (£/kW/year)	
Nodes	Wind Generation	Conventional Generation	Wind Generation	Conventional Generation
NW-SHETL	9.07	41.53	17.90	26.66
N-SHETL	7.10	37.31	15.46	14.77
S-SHETL	5.81	33.99	13.22	27.89
S-SPTL	2.09	21.78	5.87	13.40
• • •	• • •	• • •	• • •	• • •





Future works

- Supporting the GB SQSS Review Group
 - Reliability analysis of interconnected systems and need for transmission investment
 - Benchmark risk re-assessment, frequency and duration analysis, comprehensive sensitivity assessments
 - Development of deterministic rules (reliability driven scaling factors)
 - Support the development of CBA methodology and examine its robustness (economics driven scaling factors)
- Further development of Long Run and Short Run Marginal Cost pricing for transmission access in the UK





Summary

- Need for updating transmission planning standards to include future generation technologies
 - Different characteristics and should not be treated the same
 - Late reactions may cause wind cannot be connected
- Economics and reliability are the fundamental frameworks for planning transmission systems
 - Characteristics of generation technologies on these two aspects are critical to be understood
- Wind drives less network capacity and should pay less
 - Links between investment drivers and transmission charges

THANK YOU FOR YOUR ATTENTION



